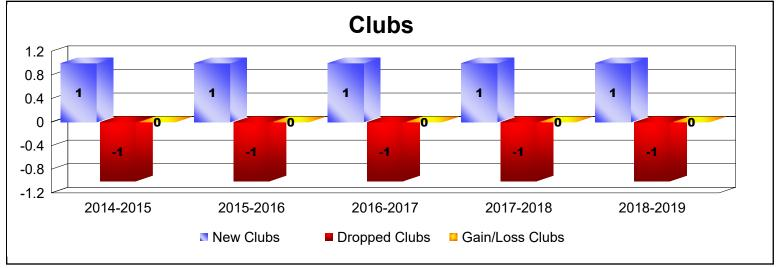
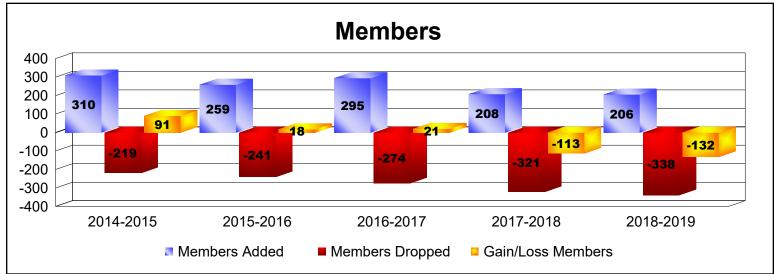
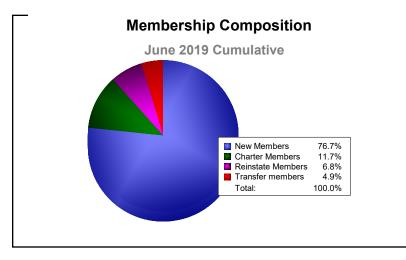
District 4 A2

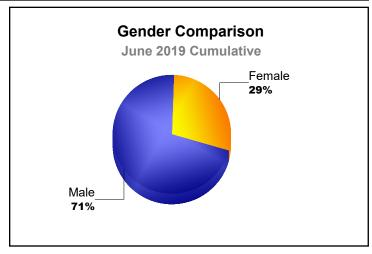
As of June 2019 Cumulative

Year	New Clubs	Dropped Clubs	Gain/ Loss Clubs	New Members	Charter Members	Reinstate Members	Transfer Members	Total Member Added	Total Members Dropped	Gain/ Loss Members
2014-2015	1	-1	0	263	23	10	14	310	-219	91
2015-2016	1	-1	0	217	24	9	9	259	-241	18
2016-2017	1	-1	0	251	23	12	9	295	-274	21
2017-2018	1	-1	0	169	21	12	6	208	-321	-113
2018-2019	1	-1	0	158	24	14	10	206	-338	-132
Average	1	-1	0	212	23	11	10	256	-279	-23









MBR0065 Page 1 of 1 10/23/2019 1:29:16PM